Finisar

Product Specification

M7300CD Variable Gain EDFA, 17 dBm OP, 15-30 dB Gain

PN: FOA-M7300CD-EVG1C-AA002

Document No.: 1213704 Revision: A00

Date: 01-Apr-14
Customer: General

Product Features

• Variable Gain EDFA with control electronics

APC or AGC control modes

• Flat spectrum over gain range of 15-30 dB

Output Power up to 17 dBm

Low noise figure

• Standard 70x90 package

 Standard command protocol according to IEC 61291-6-1

• Low power dissipation

RoHS compliant and lead free

Class 1M* laser safety classification



Applications

Regional, metro and access DWDM networks

ROADM line cards

• Booster, Pre-amp or Inline

The M7300CD Variable Gain (VG) EDFA is a micro processor-controlled module for C-band amplification. It is packaged in a standard 70x90 multi-source amplifier package, meaning that it can be mounted on any line card already designed to accommodate a multi-source EDFA.

The amplifier quickly reacts to network conditions as they unfold, seamlessly adjusting to variations in the system conditions of Metro and Long Haul environments in real-time. It can accommodate a wide variety of network topologies, fiber spans and fiber losses, thereby reducing the number of amplifier types needed for deployment in any given network environment. The amplifier provides gain flattening and low noise figure in all its operational regimes. Its fast AGC allows the amplifier to keep the gain constant also in cases when there is a fast and large change in the input power.

Optical Specification

Parameter		Specification Specification		ion	NT-4	
		Units	Min.	Тур	Max.	Notes
Wavelength Bandwidth		Nm	1529.5		1564	
Input Power	With Transient Suppression		-28		+5	
Range	Monitoring Only		-38		-28	The lower 3dB range has detection accuracy of +/-1dB
Output Power	Range	dBm	-8		17	Signal power, excluding ASE
Saturated Out	put Power	dBm	17			With ASE output is higher.
Gain range		dB	15		30	
	G=30dB	dB			5.5	
	G≥27dB	dB			5.7	
Noiga Eigura	G≥24dB	dB			6.0	At Tilt = 0dB
Noise Figure	G≥21dB	dB			6.6	
	G≥18dB	dB			8.5	
	G≥15dB	dB			11.5	
Gain Stability		dB			±0.10	
Settable tilt	Settable tilt		-2		+2	Positive tilt for G below 28dB
Gain Setting Accuracy		dB	-0.25		+0.25	
Gain Flatness	vs. Wavelength	dB		± 0.5	± 0.6	
Overshoot/Undershoot for 16dB Add/Drop transient		dB			±1.5	
Stabilization Time after transient		μsec			500	
Transient Error Band		dB			0.5	
In/Out Return Loss (pumps on)		dB	40			
PDG + PDL		dB			0.3	
PMD		ps			0.3	
Power Measurement Accuracy		dB			± 0.5	

Optical Connectors

The EDFA is equipped with 3 Optical connections with fiber length of 100 +/- 5cm.

Connector	Type	Color	Description
Output	LC/UPC	White	Output optical port
Input	LC/UPC	Black	Input optical port
Monitor Output	LC/UPC	Blue	1% Output monitor

Electrical Specification

Parameter	Units	Specification		ion	Notes
		Min.	Тур	Max.	
Supply voltage	V	4.75		5.25	
Power consumption	W			10	Over case temp range to EOL

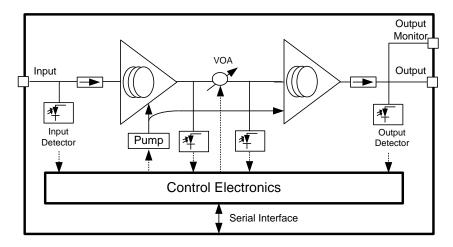
Electronic Pin-out

Pin	Function	Pin	Function
1	5V	2	5V
3	N/C	4	N/C
5	Ground	6	Ground
7	Serial Input RS232 (LVTTL)	8	Serial Output RS232 (LVTTL)
9	Ground	10	Ground
11	N/C	12	RESET Input (Active Low)
13	Pump Disable (Active High)	14	Output Power Mute Input (Active High)
15	Case Temperature Alarm (Active High)	16	Common Alarm (Active High)
17	N/C	18	Pump Bias Alarm (Active High)
19	Loss of Input Alarm (Active High)	20	Loss of output alarm/Mute Alarm (Active High)
21	N/C	22	N/C
23	N/C	24	N/C
25	Ground	26	Ground
27	N/C	28	N/C
29	5V	30	5V

Control and Monitoring

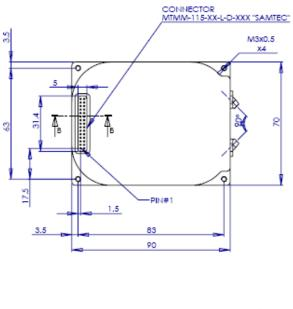
Parameter	Specification				
Communications	RS232 Command Protocol				
Mode of Operation	 Automatic Gain Control (Default startup mode) Automatic Power Control Manual pump power 				
Monitoring Functions	 Output Power Monitoring Input Power Monitoring LD and PCB Temperatures 				

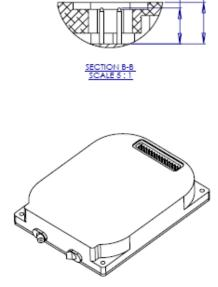
Block Diagram



Mechanical Drawing

The following drawing shows the EDFA's width, height and length dimensions.







© Finisar Corporation 2014

Environmental and Qualification

Parameter	Value/Range		
Operating Case Temperature	0°C to +70 °C		
Operating Humidity	5 to 85%		
Storage Temperature	-40°C to +85°C		
Storage Humidity	5 to 95%		
Qualification	Telecordia GR1312		
Laser Safety	Class 1M*		

^{*} Class 1M products are not hazardous under normal circumstances, but may pose an eye hazard when the laser output is viewed with certain optical instruments (for example eye loupes, magnifiers and microscopes) within a distance of 100 mm

